Short communication

Thieno[2,3-b]thiophenes: Part 7. Some Heterocyclization Reactions with Ethyl 3,4-diamino-5-cyanothieno[2,3-b]thiophene-2-carboxylate

Ahmed Khodairy* and Ahmed M. El-Saghier

Chemistry Department, Faculty of Science, Sohag University, 82524 Sohag, Egypt

* Corresponding author: E-mail: Khodairy@yahoo.com

Received: 28-11-2010

Abstract

Ethyl 3,4-diamino-5-cyanothieno[2,3-*b*]thiophene-2-carboxylate (1) was treated with a mixture of carbon disulfide and halo compounds to give the corresponding bisthiazole and bisthiolane derivatives **2-4**. Treatment of compound **1** with 2,5-dimethoxytetrahydrofuran gave the corresponding 3,4-dipyrrol-1-ylthienothiophene (**5**). Condensation of compound **5** with hydrazine afforded the carbohydrazide derivative **6**, which was treated with CS_2 or PhNCS to afford oxa-diazole or triazole derivatives **7a,b**. The cycloaddition reaction of compound **5** with CS_2 or PhNCS under phase transfer conditions gave 1,4-thiazepino- or 1,4-diazepinothieno[2,3-*b*]thiophenes **8** and **9**, respectively. Basic hydrolysis of compound **1** yielded 3,4-diaminothieno[2,3-*b*]thiophene (**10**), which was subjected to react with different reagents to give the corresponding bispyrido- and bispyrrolothieno[2,3-*b*]thiophenes, and bisarylideneaminothieno[2,3-*b*]thiophenes **11-15**, respectively.

Keywords: Thieno[2,3-*b*]thiophenes, thiazepinothiophene, pyridothiophene, pyrrylthiophene, pyrrolothiophene, phase transfer catalyst heterocyclization

1. Introduction

Various substituted and fused aminothiophenes have attracted considerable attention as structural motifs in numerous pharmaceuticals and dyes.^{1–5} Thieno[2,3-b]thiophenes possess important biological activities, *viz.* antiproliferative activity,⁶ inhibition of non-peptide GPIIb/IIIa,⁷ and topically active carbonic anhydrase inhibition.⁸ Besides, thieno[2,3-b]thiophenes showed useful reactivity as co-polymerization agents^{9a} and as semiconductors.^{9b} In continuation to our previous work dealing with synthesis of fused and spiro thieno[2,3-*b*]thiophenes,^{4,10–18} herein we report for synthesis of new thieno[2,3-*b*]thiophene, fused with different heterocyclic moieties, starting from ethyl 5-cyano-3,4-diaminothieno[2,3-*b*]thiophene-2-carboxylate (**1**).¹⁹

2. Results and Discussion

The addition reaction of compound 1^{19} with carbon disulfide, followed by treatment with chloroaceto-

nitrile or ethyl chloroacetate under phase transfer catalysis (PTC) conditions (K₂CO₃, tetrabutylammonium bromide (TBAB), dioxane), furnished bisthiazolylthieno[2,3-b] thiophene derivatives 2 and 3, in fair yields (Scheme 1). IR spectra of compounds 2 and 3 showed the absorption bands corresponding to NH₂ group at 3320 and 3103 cm⁻¹, and for C=O group at 1680 cm⁻¹, respectively. Mass spectrum of compound 3 showed the molecular ion peak (M^+) at m/z = 498. The reaction pathway is suggested to proceed via the addition of the NH_2 group of compound 1 to the CS_2 , forming the corresponding potassium dithiocarbamate derivative, which was alkylated with the halo compound to give the corresponding dithioester. This dithioester underwent intramolecular cyclization through the addition of the NH group either to the cyano group to give compound 2 or to the C=O ester group with elimination of an ethanol molecule to give compound 3. Moreover, addition followed by cycloalkylation of compound 1 with CS₂ and 1,2-dibromoethane, at 1:1:1 molar ratio under PTC conditions, afforded the corresponding bis-1,3-dithiolan-2vlidene derivative 4 (Scheme 1). IR spectrum of com-

Khodairy and El-Saghier: Thieno[2,3-b]thiophenes: Part 7. Some Heterocyclization Reactions with ...

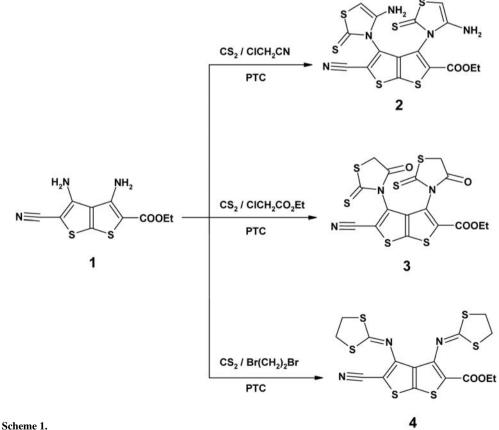
pound 4 showed the disappearance of the absorption bands corresponding to the NH₂ groups, while, its ¹H NMR spectrum showed characteristic signals due to both ethyl ester and $S(CH_2)_2S$ sets of protons at δ 1.10 and 4.00-4.50 ppm.

Condensation of compound 1 with 2,5-dimethoxytetrahydrofuran in acetic acid afforded 3,4-bipyrrol-1-yl derivative 5. Its IR spectrum showed the disappearance of the absorption bands corresponding to the NH₂ group. Condensation of compound 5 with hydrazine yielded the carbohydrazide derivative 6 (Scheme 2). IR spectrum of compound **6** showed the absorption bands at 3320-3122 $(NH-NH_2)$, 2194 (CN) and 1658 cm⁻¹ (CO), respectively.

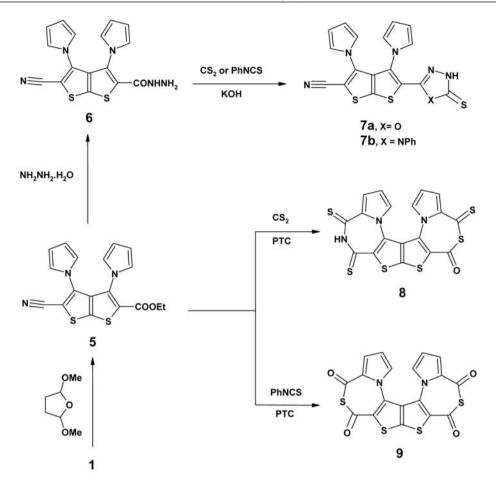
Cycloaddition of carbohydrazide 6 with carbon disulfide or phenylisothiocyanate in presence of KOH gave oxadiazol-2-yl 7a and 1,3,4-triazol-2-yl 7b with good vields (Scheme 2). The reaction pathway is suggested to proceed via addition of the amino group to CS₂ or PhNCS forming the corresponding dithiocarbamate or thiourea derivative, which undergoes intermolecular cyclization through the attack of enolized OH group to the CS group with elimination of H_2S molecule to give compound 7a or attack of the NH group to the C=O group with elimination of H₂O molecule to give compound 7b. IR spectra of compounds 7a,b showed the disappearance of the absorption bands corresponding to NH and NH₂ groups of compound 6 and appearance of new absorption bands corresponding to NH groups at 3200 and 3100 cm⁻¹, and to C=S group at 1145 cm⁻¹, respectively. MS spectrum of compounds **7a,b** showed molecular ion peaks at m/z = 395.97 and 470.52, respectively.

Under PTC conditions, compound 5 was subjected to cycloaddition reaction via treatment with carbon disulfide or phenyl isothiocyanate, where thiazepino derivative 8 or diazepino derivative 9 were obtained (Scheme 2). IR spectra of compounds 8 and 9 showed the disappearance of absorption bands corresponding to CN and C=O ester groups of compound 5 and appearance of new absorption bands corresponding to NH (3211 cm⁻¹), C=O (1698-1670 cm⁻¹) and C=S (1145 cm⁻¹) groups, respectively. ^{13}C NMR spectra of compounds 8 and 9 showed the new signals at δ 171, 172 ppm (C=O) and 210, 214 ppm (C=S), respectively. The MS spectrum of compound 9 showed the molecular ion peak at m/z = 439.26. The reaction mechanism was illustrated in Figure 1.

Refluxing compound 1 in 20% NaOH solution leads to hydrolysis of cyano and ester groups followed by decarboxylation to give 3,4-diaminothieno[2,3b]thiophene derivative 10. IR spectrum of compound 10 showed two vibration frequencies for the amino groups at 3320 and 3210 cm⁻¹, respectively. Meanwhile the absorption bands for the cyano and ester groups of com-



Khodairy and El-Saghier: Thieno [2,3-b]thiophenes: Part 7. Some Heterocyclization Reactions with



Scheme 2.

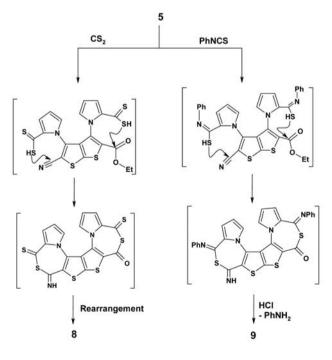
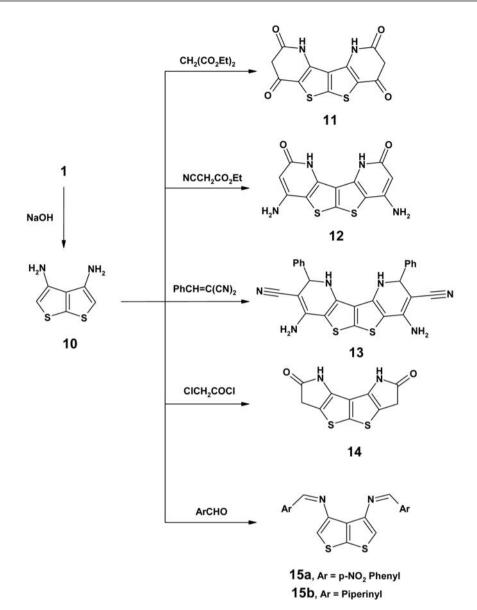


Figure 1.

pound 1 were absent. ¹H NMR spectrum of compound 10 showed the absorptions for two protons at positions 2 and 5 as a singlet at 6.7 ppm, and MS spectrum of this compound showed the molecular ion peak at m/z = 172. The reaction of compound 10 with diethyl malonate, ethyl cyanoacetate or benzylidenemalononitrile in presence of triethylamine as a catalyst, gave pyridothieno[2,3-b]thiophenes 11-13. (Scheme 3). IR spectra of compounds 11-13 showed the absorption bands at 3340-3211 (NH₂), 3100 (NH), 2100 (NH) and 1690-1670 cm⁻¹ (C=O), respectively. Chloroacylation of compound 10 with chloroacetyl chloride was carried out in presence of triethylamine as a catalyst to afford the corresponding pyrrolothieno[2,3-b]thiophene 14 (Scheme 3). Its IR spectrum showed new absorption bands corresponding to NH and C=O groups at 3200 and 1670 cm⁻¹, respectively. Finally, condensation of compound 10 with aromatic aldehyde, i.e., p-nitrobenzaldehyde or 1,3-benzodioxole-5-carbaldehyde in acetic acid as a solvent, leads to the formation of biarylideneamino derivatives 15a,b (Scheme 3). IR spectra of compounds 15a,b showed the disappearance of absorption bands corresponding to the amino groups and MS spectrum showed the molecular ion peak at m/z = 436.



Scheme 3.

3. Experimental

All melting points are uncorrected and were recorded on Melt-Tem II melting point apparatus. IR spectra were measured on a Nicolet 710 FT-IR spectrometer. ¹H and ¹³C NMR spectra were recorded in deuterated chloroform or dimethyl sulfoxide at 200 MHz on aVarian Gemini NMR spectrometer using tetramethylsilane as an internal reference. D₂O experiment was carried to check acidic protons. Mass spectra were performed on a Shimadzu GC/MS-QP 1000 mass spectrometer at 70 eV. The elemental analyses were carried on Perkin-Elimer 2400 analyzer.

Synthesis of bithiazolyl- and bidithiolan-2-ylideneaminothieno[2,3-*b*]thiophenes 2-4.

General procedure. A mixture of compound **1** (1.33 g, 0.005 mol), anhydrous potassium carbonate (3 g),

dry dioxane (30 mL), carbon disulfide (0.76 mL, 0.01 mol) and TBAB (0.003 g) was initially stirred for 1 hour at 60 °C. After that chloroacetonitrile (0.67 mL, 0.01 mol), ethyl chloroacetate (1.2 mL, 0.01 mol) or 1,3-dibromopropane (1.9 mL, 0.01 mol) was added. The reaction mixture and stirred at 60 °C to the completion of the reaction (followed by TLC). Filtrate was evaporated *in vacuo* and residual solid washed with water and crystallized from the appropriate solvent.

Ethyl 3,4-bis(4-amino-2-thioxothiazol-3(2H)-yl)-5-cyanothieno[2,3-*b*]thiophene-2-carboxylate (2). This compound was crystallized from DMF (60% yield). M.p <300 °C; IR (KBr): v 3220, 3103 (NH₂), 2222 (CN), 1705 cm⁻¹ (C=O). ¹H NMR (200 MHz, DMSO-d₆): δ 1.10 (t, 3H, CH₃), 4.40–4.00 (q, 2H, CH₂), 6.00–5.20 (br, 4H, 2NH₂), 6.70 (s, 2H, =CH). ¹³C NMR (200 MHz, DMSO-d₆): δ 14

363

Khodairy and El-Saghier: Thieno[2,3-b]thiophenes: Part 7. Some Heterocyclization Reactions with ...

(CH₃), 61 (CH₂), 109 (CN), 106, 115, 123, 139 (thienothiophene), 126 (=CH), 146 (C-NH₂), 167 (C=O), 167 (C=S). Anal. Calcd. for $C_{16}H_{11}N_5O_2S_6$ (M.W. 497.688): C 38.61, H 2.23, N 14.07, S 38.68. Found: C 38.44, H 2.50, N 14.33, S 38.40.

Ethyl 5-cyano-3,4-bis(4-oxo-2-thioxothiazolidin-3-y)] thieno[2,3-*b*]thiophene-2-carboxylate (3). This compound was crystallized from DMF (50 % yield). M.p. 320-2 °C. IR (KBr): v 2220 (CN), 1704 cm⁻¹ (C=O). ¹H NMR (200 MHz, DMSO-d₆): δ 1.10 (t, 3H, CH₃), 4.50–3.90 (m, 6H, 3CH₂). MS *m*/*z* (I₁/%): 498 (1.00), 498.47 (3.6), 441.60 (2.3), 418.25 (26.6), 416.21(12.4), 386.57(4.9), 350.37(6.5), 339.26(18.6), 315.43(4.7), 313.49 (19.5), 230 (100.0), 192.76 (22.7), 160.80 (14.8), 145.82 (29.7). Anal. Calcd. for C₁₆H₉N₃O₄S₆ (M.W. 499.65): C 38.46, H 1.82, N 8.41, S 38.50. Found: C 38.70, H 1.58, N 8.13, S 38.81.

Ethyl 3,4-bis((**1,3-dithiolan-2-ylidene)amino**)-**5-cyanothieno**[**2,3-b**]thiophen-**2-carboxy-late** (**4**). This compound was crystallized from DMF (52% yield). M.p. <300 °C. IR (KBr): v 2222 (CN), 1700 cm⁻¹ (C=O). ¹H NMR (200 MHz, DMSO-d₆): δ 1.10 (t, 3H, CH₃), 4.50–4.00 (m, 10H, CH₂ ester, 2SCH₂CH₂S). Anal. Calcd. for C₁₆H₁₃N₃O₂S₆ (M.W. 471.68): C, 40.74; H, 2.78; N, 8.91; S, 40.79. Found: C, 40.74; H, 2.78; N, 8.91; S, 40.79.

Ethyl 5-cyano-3,4-di(1*H*-pyrrol-1-yl)thieno[2,3-*b*]thiophen-2-carboxylate (5). To a suspension of compound 1 (0.52 g, 0.002 mol) in glacial acetic acid (30 mL) 2,5-dimethoxytetrahydrofuran (0.92 mL, 0.004 mol) was added. The reaction mixture was refluxed for 3 hours, left to cool and poured into cold water (20 mL). The solid product was filtrated, dried and crystallized from DMF (44% yield). M.p. <330 °C. IR (KBr): v 2200 (CN), 1700 cm⁻¹ (C=O). ¹H NMR (200 MHz, DMSO-d₆): δ 1.40–1.00 (t, 3H, CH₃), 4.20–4.00 (q, 2H, CH₂), 7.60–6.70 (m, 8H, aromatic). MS, M_r = 367.44. Anal. Calcd. for C₁₈H₁₃N₃O₂S₂ (M.W. 367.44): C 58.84, H 3.57, N 11.44, S 17.45. Found: C 58.66, H 3.72, N 11.20, S 17.67.

5-cyano-3,4-di(1*H*-pyrrol-1-yl)thieno[2,3-*b*]thiophen-**2-carbohydrazide** (6). To a solution of compound **5** (0.37 g, 0.001 mol) in ethanol (30 mL), hydrazine hydrate (0.05 mL, 0.001 mol) was added. The reaction mixture was refluxed for 2 hr. After cooling the precipitated product was collected by filtration, crystallized from *n*-butanol and isolated with 70% yield. M.p. = 230-2 °C. IR (KBr): v 3320–3122 (NH-NH₂), 2190 (CN), 1658 cm⁻¹ (C=O). ¹H NMR (200 MHz, DMSO-d₆): δ 10.00 (s, 1H, NH), 7.60–6.50 (m, 8H, aromatic), 5.40–5.00 (br, 2H, NH₂). ¹³C NMR (200 MHz, DMSO-d₆): δ 87 (C-CN), 109 (CN), 106, 117, 127 (pyrrole ring), 87, 122, 138, 145, 146, 159 (thienothiophene ring), 159 (C-pyrrolyl), 161 (C=O). Anal. Calcd. for C₁₆H₁₁N₅OS₂ (M.W. 353.21): C 54.37, H 3.14, N 19.82, S 18.15. Found: C 54.66, H 3.30, N 19.60, S 18.44.

3,4-di(1H-pyrrol-1-yl)-5-(5-thioxo-4,5-dihydro-1,3,4oxadiazol-2-yl)thieno[2,3-b]thiophene-2-carbonitrile (7a). To a mixture of compound 6 (0.7 g, 0.002 mol), potassium hydroxide (0.11 g, 0.002 mole) and ethanol (40 mL), carbon disulfide (0.15 mL, 0.002 mol) was added slowly and the reaction mixture refluxed for 4 hrs. After cooling the clear solution was poured onto cold water (200 mL) and neutralized with hydrochloric acid. The precipitated product was filtered off and crystallized from dioxane (70% yield). M.p. <330 °C. IR (KBr): v 3200 (NH), 2200 (CN), 1142 cm⁻¹ (C=S). ¹H NMR (200 MHz, DMSO-d₆): δ 10.0 (s, 1H, NH), 7.70–6.70 (m, 8H, arom.). MS m/z (I, / %): 395.48 (3.00), 352.41 (9.4), 321.41 (3.2), 300.74 (7.4), 283.64 (23.7), 263.73 (9.1), 255.85 (25.7), 230.78 (63.7), 223.03 (66.40), 198.75 (52.3), 177.81 (22.7), 120.84 (83), 74.38 (100). Anal. Calcd. for C₁₇H₀N₅OS₃ (M.W. 395.48): C 51.63, H 2.29, N 17.71, S 24.32. Found: C 51.90, H 2.44, N 17.33, S 24.30.

5-(4-phenyl-5-thioxo-4,5-dihydro-1H-1,2,4-triazol-3yl)-3,4-di(1H-pyrrol-1-yl)thieno[2,3-b]thiophene-2carbonitrile (7b). A solution of compound 6 (0.7 g, 0.002 mol) in benzene (20 mL) was treated with phenyl isothiocyanate (0.27 mL, 0.002 mol) and refluxed for 2 hrs. The precipitated solid was filtered off, dried and refluxed in sodium hydroxide solution (20 mL, 10 %) for 3 hrs. After cooling, the clear solution was neutralized with hydrochloric acid and the precipitated product filtered off and crystallized from DMF (80% yield). M.p. <300 °C. IR (KBr): v 3100 (NH), 2200 (CN), 1140 cm⁻¹ (C=S). ¹H NMR (200 MHz, DMSO-d₆): δ 10.10 (s, 1H, NH), 8.00-6.50 (m, 13H, aromatic). MS m/z (Ir / %): 470.51 (8%), 466.41 (9.60), 436.09 (29.1), 404.28 (1.80), 390.77 (25.5), 352.88 (20.8), 337.35 (34.3), 311.62 (61.1), 265.95 (23.9), 209.31 (26.1), 165.70 (20.7), 141.02 (100). Anal. Calcd. for C₂₃H₁₄N₆S₃ (M.W. 470.59): C 58.70, H 3.00, N 17.68, S 17.86. Found: C 58.91, H 3.22, N 17.70, S 17.50.

Synthesis of 1,4-thiazepino- and 1,4-diazepinothieno[2,3-b]thiophenes 8 and 9.

General procedure. A mixture of compound **5** (0.7 g, 0.02 mol), anhydrous potassium carbonate (3 g), dry dioxane (30 mL) and TBAB (0.003 g) was stirred at 60 °C for 1 hour. To the abident mixture carbon disulfide (3 mL, 0.04 mol) or phenyl isothiocyanate (4.5 mL, 0.04 mol) was added and the reaction mixture was stirred at 60 °C for 4 hr until the completion of the reaction (TLC). The reaction mixture was filtered off and the filtrate evaporated *in vacuo*. The residual solid was washed with water and crystallized to give compound **8**. The carbonate was

Khodairy and El-Saghier: Thieno[2,3-b]thiophenes: Part 7. Some Heterocyclization Reactions with

washed with dioxane, dried, dissolved in water (100 mL) and then acidified with HCl. The residual solid product was filtered off and crystallized to give compound **9**.

4,9,11-trithioxo-10,11-dihydro-4*H*-**pyrrolo**[**2**,1-*c*]**pyrrolo**[**2**''',**1**''':**3**'',**4**''][**1**,**4**]diazepino[**5**'',**6**'':**4**',**5**']thieno[**3**',**2**':**4**,**5**]thieno[**3**,**2**-e][**1**,**4**]thiazepin-6(9H)-one (8). This compound was crystallized from *n*-butanol (30% yield). M.p. <300 °C. IR (KBr): v 3211 (NH), 1698 (C=O), 1145 cm⁻¹ (C=S). ¹H NMR (200 MHz, DMSO-d₆): δ 6.90–6.50 (m, 7H, aromatic NH). ¹³C NMR (200 MHz, DMSO-d₆): δ 122, 126, 132, 141, 144, 147 (thienothiophene ring), 120, 125, 126, 137, 136 (pyrrole ring), 148 (C=NH), 171 (C=O), 210 (C=S). Anal. Calcd. for C₁₈H₇N₃OS₆ (M.W. 473.63): C 45.64, H 1.49, N 8.87, S 40.62. Found: C 45.40, H 1.66, N 8.60, S 40.90.

4*H*-pyrrolo[2,1-*c*]pyrrolo[2"",1"":3",4"][1,4]diazepino[5",6":4',5']thieno[3',2':4,5]thieno[3,2-*e*][1,4]thiazepine-4,6,9,11(10*H*)-tetraone (9). This compound was crystallized form DMF (55% yield). M.p. <300 °C. IR (KBr): v 1680–1670 cm⁻¹ (C=O). ¹H NMR (200 MHz, DMSO-d₆): δ 7.30–6.50 (m, 6H, arom.). ¹³C NMR (200 MHz, DMSO-d₆): δ 120, 125, 126, 137, 136 (pyrrole ring), 118, 140, 145, 148 (thienothiophene ring), 172 (C=O), 214 (C=S). MS *m*/*z* (*I*/%): 439.26 (M-2, 0.5), 418.09 (0.1), 341.97 (1.3), 287.13 (2.30), 214.05 (1.1), 164.08 (1.8), 119.02 (9.60), 85.88 (100). Anal. Calcd. for C₁₈H₆N₂O₄S₄ (M.W. 442.51): C 48.86, H 1.37, N 6.33, S 28.98. Found: C 48.60, H 1.50, N 6.57, S 29.80.

Thieno[2,3-*b*]thiophene-3,4-diamine (10). A suspension of compound 1 (0.05 mol, 1.33 g) in sodium hydroxide solution (30 mL, 20%) was refluxed for 3 hours, cooled and poured onto cold water (20 mL) containing few drops of HCl. The solid precipitate was filtered off, dried and crystallized from ethanol to give the product with 80% yield. M.p. 265–7 °C. IR (KBr): v 3320, 3210 cm⁻¹ (NH₂). ¹H NMR (200 MHz, CDCl₃): δ 6.70 (s, 2H, 2=CH), 5.40–5.00 (br, 4H, 2NH₂, D₂O exchangeable). MS *m/z* (I_r/%): 172 (59), 149 (100), 129 (32.05), 116 (26.95), 98 (40.44), 85 (55.28), 83 (58.13), 57 (88.64), 55 (79.58). Anal. Calcd. for C₆H₆N₂S₂ (M.W. 170.25): C 42.33, H 3.55, N 16.45, S 37.60. Found: C 42.50, H 3.70, N 16.60, S 37.89.

Synthesis of bipyrido[2,3-b]thienothiophenes (11-13).

General procedure. To a suspension of compound **10** (0.86 g, 0.005 mol) in dimethylformamide (30 mL), diethyl oxalate (2.02 mL, 0.01 mol), ethyl cyanoacetate (1.13 mL, 0.01 mol) or benzylidenemalononitrile (1.54 g, 0.1 mol) a few drops of triethylamine were added. The mixture was refluxed for 4 hr. After cooling, the reaction mixture was poured onto cold water containing few drops of HC and formed precipitate was collected by filtration, dried and crystallized. **1,2,3,4,7,8,9,10-Octahydrobipyrido**(**3,2-***b***)thieno**[**2,3-***b*] **thiophen-2,4,7,9-tetraone** (**11).** This compound was crystallized from DMF with 60 % yield. M.p. <330 °C. IR (KBr): v 3200 (NH), 1690, 1670 cm⁻¹ (2C=O). ¹H NMR (200 MHz, CDCl₃): δ 6.00 (s, 2H, 2NH), 4.1 (s, 4H, 2CH₂). Anal. Calcd. for C₁₂H₆N₂O₄S₂ (M.W. 306.31): C 47.05, H 1.97, N 9.15, S 20.94. Found: C 47.30, H 1.66, N 9.33, S 20.59.

4,7-Diamino-1,2,9,10-tetrahydrobipyrido(**3,2-***b***)thieno [2,3-***b***]thiophen-2,9-dione** (**12).** This compound was crystallized from DMF with 50 % yield. M.p <330 °C. IR (KBr): v 3300, 3211, 3100 (NH, NH₂), 1689 cm⁻¹ (C=O). ¹H NMR (200 MHz, CDCl₃): δ 9.00 (s, 2H, 2NH), 6.00 (br, 2H, 2 =CH), 5.40–5.00 (br, 4H, 2NH₂). Anal. Calcd. for C₁₂H₈N₄O₂S₂ (M.W. 304.34): C 47.36, H 2.65, N 18.41, S 21.07. Found: C 47.50, H 2.80, N 18.60, S 21.19.

4,7-Diamino-1,2,9,10-tetrahydro-2,9-diphenylbipyrido(**3,2-***b*)**thieno**[**2,3-***b*]**thiophen-3,8-dicarbonitrile** (**13**). This compound was crystallized from *n*-butanol with 70 % yield. M.p 280–3 °C. IR (KBr): v 3340, 3211, 3100 (NH, NH₂), 2100 cm⁻¹ (CN). ¹H NMR (200 MHz, CDC-1₃): δ 9.30–9.00 (br, 2H, 2NH), 7.40–6.80 (m, 10H, aromatic), 6.70 (s, 2H, 2CH), 5.60–5.20 (br, 4H, 2NH₂). Anal. Calcd. for C₂₆H₁₈N₆S₂ (M.W. 478.56): C 65.25, H 3.79, N 17.56, S 13.40. Found: C 65.00, H 3.50, N 17.80, S 13.65.

2,3,7,8-Tetrahydrobipyrrolo(3,2-b)thieno[2,3-b]thiophen-2,7-dione (14). To a suspension of compound **10** (0.85 g, 0.005 mol) in dioxane (30 mL) containing a few drops of triethylamine, chloroacetyl chloride (1.12 mL, 0.01 mol) was added and the reaction mixture refluxed for 2 hrs. After cooling the solid product was filtered off, washed with water, dried and crystallized from dioxane (80 % yields). M.p <330 °C. IR (KBr): v 3310 (NH), 1670 cm⁻¹ (C=O). ¹H NMR (200 MHz, CDCl₃): δ 10.00 (s, 2H, 2NH), 2.50 (s, 4H, 2CH₂). Anal. Calcd. for C₁₀H₆N₂O₂S₂ (M.W. 250.29): C 47.99, H 2.42, N 11.19, S 25.62. Found: C 47.68, H 2.66, N 11.23, S 25.30.

Synthesis of biarylideneaminothieno[2,3-b]thiophenes **15a,b. General procedure**. A solution of compound **10** (1.72 g, 0.01 mol) in dioxane (20 mL) containing a catalytic amount of pipreidine (0.05 ml) was treated with *p*-nitrobenzaldehyde (3.0 g, 0.02 mol) or 1,3-benzodioxole-5-carbaldehyde (3 g, 0.02 mol). The reaction mixture was refluxed for 2 hrs. Formed solid product was filtered off and crystallized.

 N^3 , N^4 -bis(4-nitrobenzylidene)thieno[2,3-*b*]thiophene-3,4-diamine 15a. This compound was crystallized from ethanol with 80% yield. M.p < 300 °C. IR (KBr): v 3018 (CH_{aromatic}), 1610 (C=N), 1550, 1345 cm⁻¹ (NO₂). ¹H NMR (200 MHz, CDCl₃): δ 9.20 (br, 2H, N=CH),

Khodairy and El-Saghier: Thieno[2,3-b]thiophenes: Part 7. Some Heterocyclization Reactions with ...

8.50–7.40 (m, 8H, H_{aromatic}), 6.50 (s, 2H, =CH_{thiophene}). MS m/z (I_1 /%): 436.75 (1), 394.73 (0.2), 390.13 (1), 324.85 (0.3), 292.82 (0.2), 287.94 (0.2), 252.77 (20.3), 191.68 (10.20), 148.96 (100), 119.17 (11.70), 73.13 (40.80). Anal. Calcd. for C₂₀H₁₂N₄O₄S₂ (M.W. 436.46): C 55.04, H 2.77, N 12.84, S 14.69. Found: C 55.23, H 2.83, N 12.64, S 12.44.

 N^3 , N^4 -bis(piperidin-1-ylmethylene)thieno[2,3-*b*]thiophene-3,4-diamine 15b This compound was crystallized from benzene with 66% yield. M.p <300 °C. IR (KBr) v 3016 (CH_{aromatic}), 1613 cm⁻¹ (C=N). ¹H NMR (200 MHz, CDCl₃): δ 9.40 (s, 2H, N=CH), 8.70–7.70 (m, 6H, aromatic), 6.50 (s, 2H, =CH), 4.00 (s, 4H, 2CH₂). Anal. Calcd. for C₂₂H₁₄N₂O₄S₂ (M.W. 434.48): C 60.82, H 3.25, N 6.45, S 14.76. Found: C 60.64, H 3.46, N 6.56, S 14.90.

4. Conclusions

Ethyl 5-cyano-3,4-diaminothieno[2,3-b]thiophene-2-carboxalate **1** was utilized as good synthon for the synthesis of different substituted thieno[2,3-b]thiophenes. Also, some fused thieno[2,3-b]thiophenes were prepared starting with 3,4-bis(1*H*-pyrrol-1-yl) thieno[2,3-b]thiophene derivative **5** under phase transfer conditions. Basic hydrolysis of compound **1** gave 3,4-diaminothieno[2,3-b]thiophene **10**, which react with different reagents to give the corresponding bispyridothieno[2,3-b]thiophene.

5. References

- 1. J. Schatz, *Sci. Synth.* **2002**, *9*, 287–422; C. A. **2002**, *139*, 230513.
- 2. M. S. Langley, S. P. Clissold, Drugs 1988, 35, 104-122.
- 3. N. Sekor, Colourage 1994, 41, 38-42.
- 4. A. M. M. El-Saghier, F. S. Matough, M. F. Farhat, N. A. Sa-

leh, K. M. Kreddan, S. O. El-Tier, H. Bin Hussien, *Jordan J. Chem.* **2008**, *3*, 223–232.

- 5. Y. N. Mabkhoot, Molecules 2009, 14, 1904–1914.
- M. S. Egbertson, J. J. Cook H. Hednar, J. D. Prugh, R. A. Hednar, S. L. Gaul, R. J. Gould, G. D. Hartman, C. F. Homnick, L. M. M. Holahan, L. A. Libby, J. J. Lynch, G. R. Sitko, M. T. Stranieri, L. M. Vassallo, *J. Med. Chem.* **1999**, *42*, 2409–2421.
- J. D. Prugh, R. J. Gould, R. J. Lynch, G. Zhang, J. J. Cook, M. A. Holahan, M. T. Stranieri, G. R. Sitko, S. L. Gaul, R. A. Bender, H. Bednar, G. D. Hartman, *Bioorg. Med. Chem. Lett.* **1997**, *7*, 865–870.
- J. D. Prugh, G. D. Hartman, P. J. Mallorga, B. M. McKeever, S. R. Michelson, M. A. Murcko, H. Schwam, R. L. Smith, J. M. Sondey, J. P. Springer, M. F. Sugrue, *J. Med. Chem.* **1991**, *34*, 1805–1818.
- (a) K. Lee, G. A. Sotzing, *Macromolecules* 2001, *34*, 5746– 5747. (b) M. Heeney, C. Bailey, K. Genevicius, M. Shkunov, D. Sparrowe, S. Tierney, U. McCulloch, *J. Am. Chem. Soc.* 2005, *127*, 1078–1079.
- A. Khodairy, H. Abdel-Ghany, *Phosphorous, Sulfur and Sili*con 2000, 162, 259–273.
- H. Abdel-Ghany, A. Khodairy, *Phosphorous, Sulfur and Silicon* 2000, 166, 45–56.
- 12. H. M. Moustafa, A. Khodairy, H. Abdel-Ghany, *Phosphorus, sulfur and silicon* **2003**, *178*, 1689–1701.
- H. M. Moustafa, A. Khodairy, A. M. M. El-Saghier, *Phosphorus, sulfur and silicon* 2003, 178, 2871–2881.
- A. Khodairy, *Phosphorus, sulfur and silicon* 2003, 178, 893– 907.
- A. M. M. Soliman, A. Khodairy, E. A. Ahmed, *Phosphorus, sulfur and silicon* 2003, 178, 649–665.
- A. M. M. El-Saghier, Bull. Chem. Soc. Jpn. 1993, 66, 2011– 2015.
- 17. A. M. M. El-Saghier, Molecules 2002, 7, 756-766.
- A. M. M. El-Saghier, M. A. Makhlouf, M. F. Farhat, *Phosphorus, sulfur and silicon* 2006, 181, 2709–2723.
- 19. O. A. Abd-Allah, *Phosphorus, sulfur and silicon* **2003**, *178*, 1115–1127.

Povzetek

V prispevku avtorji opisujejo reakcijo etil 3,4-diamino-5-cianotieno[2,3-*b*]tiofen-2-karboksilata (1) z zmesjo ogljikovega disulfida in različnih halogeniranih spojin. Pri tem nastanejo različni bistiazoli in bistiolani **2-4**. Pri reakciji izhodne spojine **1** z 2,5-dimetoksitetrahidrofuranom pa nastane 3,4-dipirol-1-iltienotiofen (**5**). Nadaljnja kondenzacija **5** s hidrazinom vodi do nastanka karbohidrazidnih derivatov **6**. Ti pri reakciji s CS₂ ali PhNCS dajejo oksadiazolne oziroma triazolne derivate **7a,b**. Pri reakciji cikloadicije spojine **5** s CS₂ ali PhNCS pod pogoji katalize s faznim prenosom nastane 1,4-tiazepino- oziroma 1,4-diazepinotieno[2,3-*b*]tiofen (**8**, **9**). Nadalje z bazično hidrolizo izhodne spojine **1** nastane 3,4-diaminotieno[2,3-*b*]tiofen (**10**), iz katerega so z različnimi reagenti pripravili bispirido- in bispirolotieno[2,3-*b*]tiofene ter bisarilidenaminotieno[2,3-*b*]tiofen (**11-15**).